THE PREMIUM QUALITY LINE FROM



HEAVY DUTY, INDUSTRIAL AND COMMERCIAL AIR CIRCULATORS



Visit our website at: www.marleymep.com

AUTOMOTIVE AIR CIRCULATOR

Non-Oscillating



pole and base.

- Safety yellow motor, guards, and mounts
- Hinged guards swing open for easy cleaning
- Factory assembled motor blade guard assembly to ease final assembly
- 6' drop cord extension available

MOTOR	2-speed 1/3 HP 1Ø 115 volt totally enclosed permanently lubricated permanent split capacitor ball bearing motor	
SWITCH	2-speed, Drop-Cord switch	
CORD	3 conductor SJT type	
BLADE	coated steel	
GUARD 3-1/2" oversized double locking Yellow Powder coat		
FAN HEAD TILT	pedestal - 10° down or 28° up wall mount - 40° down or 0° up	
COLUMN ADJUSTMENT	48-7/8 to 66 inches locking collar	
PEDESTAL BASE	27" diameter steel dome	
COLUMN/BASE CONNECTION	5 carriage bolts	

Meets OSHA standards / 5 year limited warranty.

MEP recommends the use of safety cable model 2430SC with this fan when mounted on a wall, I-beam, ceiling, or adapter mount.

Ordering Summary:

	_				
BLADE	FAN	ORDER NUMBER		SHIPPING	WEIGHT
SIZE	TYPE	FAN HEAD	MOUNT	HEAD	MOUNT
30"	Head Pedestal Wall Mount I-Beam Mount Ceiling Mount	AF30H AF30H AF30H AF30H AF30H	— 2430PBY 2430WY 2430IY 2430CY	69 lbs. 69 lbs. 69 lbs. 69 lbs. 69 lbs.	

Fan Performance

BLADE		MAX	CF	М
SIZE	FAN HEAD	AMPS	HIGH	LOW
30"	AF30H	2.9	10,800	7,700

NOTE: AF30H fan head assembly does not meet UPS shipping criteria.

Optional Accessories:

Drop Cord Extension-6'	DCE6
Motor with Drop Cord Switch	1010MPDCS
Guard & Blade Set - Hinged	AF30GB
Wheel Kit	PBWK
Safety Cable	2430SC

MACH 30[®] High Performance Air Circulator

Non-Oscillating



- High performance grade fan
- Fan head (motor-blade-guard) ships in one UPS-able box
- Optional mounts ship in separate UPS-able box

MOTOR	2-speed 1/3 HP totally enclosed permanently lubricated permanent split capacitor ball bearing motor	
SWITCH	pull chain	
CORD	3 conductor SJT type	
BLADE	coated steel	
GUARD	double locking chrome plated	
FAN HEAD TILT	pedestal - 10° down or 28° up wall mount - 40° down or 0° up	
COLUMN ADJUSTMENT	48-7/8 to 74-5/8 inches	
PEDESTAL BASE	27" steel dome	
COLUMN/BASE CONNECTION	5 carriage bolts	

Meets OSHA standards / UL Listed / 3 year limited warranty / CUL approved MEP recommends the use of safety cable model 2430SC with this fan when mounted on a wall, I-beam, ceiling, or suspension mount.

Fan Performance

BLADE		MAX	CF	М
SIZE	FAN HEAD	AMPS	HIGH	LOW
30"	Mach 30	2.8	8900	6900

Ordering Summary:

BLADE	FAN	ORDER NUMBER		SHIPPING	WEIGHT
SIZE	TYPE	FAN HEAD	MOUNT	HEAD	MOUNT
	Fan Head	Mach 30		51 lbs.	_
	Pedestal	Mach 30	2430PB	51 lbs.	37 lbs.
30"	Wall Mount	Mach 30	2430WG	51 lbs.	5 lbs.
	I-Beam	Mach 30	24301	51 lbs.	7 lbs.
	Ceiling Mount	Mach 30	2430C	51 lbs.	4 lbs.
	Suspension Mount	Mach 30	2430S	51 lbs.	3 lbs.

Optional Accessories:

Wheel Kit	PBWK
Safety Cable	2430SC

EXTRA HEAVY-DUTY AIR CIRCULATOR THE FACTORY FAN®

Non-Oscillating

A powerful 1/2 HP circulator. This fan is engineered and designed for use in large, non-air conditioned facilities, which require general air circulation. This fan is ideally suited for providing spot cooling where long aisles and production lines exist.

- Fan head (motor-blade-guard) ships in one UPS-able box
- Optional mounts ship in separate UPS-able box



Fan Performance

BLADE		MAX	CF	М
SIZE	FAN HEAD	AMPS	HIGH	LOW
24"	LCHXN24	8.1	7300	5500
30"	LCHXN30	8.1	9200	6900

MOTOR	1/2 HP, 2-speed, 120 volt, totally enclosed, thermally protected, PSC motor with permanently lubricated ball bearings
SWITCH	Heavy duty pull chain
CORD	3 conductor SJT type
BLADE	coated steel
GUARD	vinyl coated
FAN HEAD TILT	pedestal - 10° down or 28° up wall mount - 40° down or 0° up
COLUMN ADJUSTMENT	48-7/8 to 74-5/8 inches
PEDESTAL BASE	27" diameter steel dome
COLUMN/BASE CONNECTION	5 carriage bolts

Meets OSHA standards / UL Listed / 5 year limited warranty.

MEP recommends the use of safety cable model 2430SC with this fan when mounted on a wall, I-beam, ceiling, or suspension mount.

Ordering Summary:

SIZE		ORDER NUMBER		SHIP	WT.
BLADE	FAN TYPE	FAN HEAD	MOUNT	FAN HEAD	MOUNT
24"	Fan Head Pedestal Fan Wall Mount Fan I-Beam Mount Fan Ceiling Mount Fan Suspension Mount Fan	LCHXN24 LCHXN24 LCHXN24 LCHXN24 LCHXN24 LCHXN24	2430PB 2430WG 2430I 2430C 2430S	41 lbs. 41 lbs. 41 lbs. 41 lbs. 41 lbs. 41 lbs.	37 lbs. 5 lbs. 7 lbs. 4 lbs. 3 lbs.
30"	Fan Head Pedestal Fan Wall Mount Fan I-Beam Mount Fan Ceiling Mount Fan Suspension Mount Fan	LCHXN30 LCHXN30 LCHXN30 LCHXN30 LCHXN30 LCHXN30	2430PB 2430WG 2430I 2430C 2430S	46 lbs. 46 lbs. 46 lbs. 46 lbs. 46 lbs. 46 lbs.	37 lbs. 5 lbs. 7 lbs. 4 lbs. 3 lbs.

Optional Accessories

Wheel Kit	PBWK
Safety Cable	2430SC

The Factory Fan is a registered trademark of Marley Engineered Products.

INDUSTRIAL AIR CIRCULATOR

Non-Oscillating



Available in two styles:

- Assembled head (motor-blade-guard) in one UPS-able carton optional mount in separate UPS-able carton.
- Unassembled uni-pack all components (motor, blade, guards and mount) in one UPS-able carton.

MOTOR	2-speed 1/4 HP 1Ø 115 volt ball bearing totally enclosed permanently lubricated permanent split capacitor (220V 1Ø motor also available)
SWITCH	pull chain
CORD	3 conductor SJT type
BLADE	coated steel
GUARD	double locking chrome plated
FAN HEAD TILT	pedestal - 10° down or 28° up wall mount - 40° down or 0° up
COLUMN ADJUSTMENT	48-7/8 to 74-5/8 inches
PEDESTAL BASE	27" diameter steel dome
COLUMN/BASE CONNECTION	5 carriage bolts

Meets OSHA standards / UL Listed / 1 year limited warranty.

MEP recommends the use of safety cable model 2430SC with this fan when mounted on a wall, I-beam, ceiling, or suspension mount.

Fan Performance

BLADE	MAX		CF	-M
SIZE	FAN HEAD	AMPS	HIGH	LOW
24"	24ACH	2.2	7000	5900
30"	30ACH	2.5	8200	6200

Ordering Summary:

BLADE		ORDER N	IUMBER	SHIP WI	EIGHT
SIZE	FAN TYPE	FAN HEAD	MOUNT	FAN HEAD	MOUNT
24"	Fan Head Pedestal Fan Wall Mount Fan I-Beam Mount Fan Ceiling Mount Fan Suspension Mount Fan	24ACH 24ACH 24ACH 24ACH 24ACH 24ACH	— 2430PB 2430WG 2430I 2430C 2430S	40 lbs. 40 lbs. 40 lbs. 40 lbs. 40 lbs. 40 lbs.	37 lbs. 5 lbs. 7 lbs. 4 lbs. 3 lbs.
30"	Fan Head Pedestal Fan Wall Mount Fan I-Beam Mount Fan Ceiling Mount Fan Suspension Mount Fan	30ACH 30ACH 30ACH 30ACH 30ACH 30ACH	2430PB 2430WG 2430W 2430C 2430C 2430S	43 lbs. 43 lbs. 43 lbs. 43 lbs. 43 lbs. 43 lbs.	37 lbs. 5 lbs. 7 lbs. 4 lbs. 3 lbs.

Unassembled Uni-pack Ordering Summary:

BLADE SIZE	UNI-PACK MODEL #	FAN TYPE	SHIPPING WEIGHT
24"	24ACPU 24ACWU	Pedestal Fan Wall Mount Fan	73 lbs. 42 lbs.
30"	30ACPU 30ACWU 30ACIU	Pedestal Fan Wall Mount Fan I-Beam Mount Fan	78 lbs. 47 lbs. 53 lbs.

Optional Accessories:

	Optional / loodoodine	'-
ſ	Wheel Kit	PBWK
ĺ	Safety Cable	2430SC

Note: 220 Volt fan heads available - 24" (24ACH220 - 50Hz/60Hz) and 30" (30ACH220 - 50Hz/60Hz)

SPECIALTY WASHDOWN CIRCULATORS

This exclusive fan is ideally suited for comfort cooling in food and beverage processing facilities, greenhouses, poultry plants, amusement parks and other high humidity or washdown environments. Fan meets UL 507 spray test requirements.



Fan Performance

BLADE				MAX	CF	-M
SIZE	FAN HEAD*	VOLTS	HP	AMPS	HIGH	LOW
24"	LCHWD24	120	1/3	4.0	6800	5200
30"	LCHWD30	120	1/3	4.1	8600	6200

*Base model number for fan head only. For shipping weights and pricing see Ordering Data Chart below.

SIZES	24" and 30"		
MOTOR	2-speed, 1/3 HP, 48-frame, single phase, 120 volt totally enclosed, permanently lubricated ball bearings, built-in thermal overload protection, permanent split capacitor motor.		
SWITCH	5' long air actuated pendant switch		
CORD	3 Conductor SJT type		
BLADE	Balanced aluminum		
GUARD	Zinc plated		

Meets OSHA standards / UL Listed / 2 year limited warranty. Washdown Air Circulator Mounts

Fan motor and all mounts on this page: Pedestal, Ceiling, I-Beam, Wall, and Suspension, are coated with FDA approved white epoxy (FDA 21 CFR 175.300), USDA approved for inci-

MEP recommends the use of safety cable model 2430SC with this fan when mounted on a wall, I-beam, ceiling mount.

Ordering Summary:

	g	a,				
BLADE		ORDER NUMBER		SHIP WT.		
SIZE	FAN TYPE	FAN HEAD	MOUNT	FAN HEAD	MOUNT	
24"	Fan Head Pedestal Fan Wall Mount Fan I-Beam Mount Fan Ceiling Mount Fan	LCHWD24 LCHWD24 LCHWD24 LCHWD24 LCHWD24	LFPC-BWD LWB-WD LIB-WD LCM-WD	42 lbs. 42 lbs. 42 lbs. 42 lbs. 42 lbs.	- 35 lbs. 5 lbs. 8 lbs. 8 lbs.	
30"	Fan Head Pedestal Fan Wall Mount Fan I-Beam Mount Fan Ceiling Mount Fan	LCHWD30 LCHWD30 LCHWD30 LCHWD30 LCHWD30	LFPC-BWD LWB-WD LIB-WD LCM-WD	49 lbs. 49 lbs. 49 lbs. 49 lbs. 49 lbs.	- 35 lbs. 5 lbs. 8 lbs. 8 lbs.	

SPECIALTY 277 VOLT AIR CIRCULATOR

- LCHHD30-7
- Engineered for quick and economical wiring installation in any facility with 480 volt, 3 phase, 4 wire WYE connected electrical service.

 • For factory wall/ceiling or I-beam applications.

 - · Save on wiring and installation costs. Uses existing 277 volt lighting circuitry. Operates on low AMP draw.

Fan Performance

BLADE	FAN	MAX	CFM	
SIZE	HEAD	AMPS	HI	LO
24"	LCHHD24-7	1.4	6000	4500
30"	LCHHD30-7	1.4	7000	5000

MOTOR	2-speed 1/4 HP ball bearing permanently lubricated capacitor start
SWITCH	pull chain
CORD	3 conductor SJT type
BLADE	aluminum
GUARDS	double locking chrome plated
COLUMN ADJUSTMENT	5' non-adjustable
PEDESTAL BASE	26" diameter steel dome
COLUMN/BASE CONNECTION	5 carriage bolts
1	I .

1 year limited warranty / Meets OSHA standards / UL listed motor MEP recommends the use of safety cable model 2430SC with this fan when mounted on a wall, I-beam, ceiling mount.

shown with optional 2430I Ibeam mount.

Ordering Summary:

Ordornig Cammary.		on a wan, i beam	, coming mount.		
BLADE		ORDER N	UMBER	SHIP WT.	
SIZE	FAN TYPE	FAN HEAD	MOUNT	FAN HEAD	MOUNT
24″	Fan Head Pedestal Fan Wall Mount Fan I-Beam Mount Fan Ceiling Mount Fan	LCHHD247 LCHHD247 LCHHD247 LCHHD247 LCHHD247	- 2430PB 2430WG 2430I 2430C	42 lbs. 42 lbs. 42 lbs. 42 lbs. 42 lbs.	- 37 lbs. 5 lbs. 7 lbs. 4 lbs.
30″	Fan Head Pedestal Fan Wall Mount Fan I-Beam Mount Fan Ceiling Mount Fan	LCHHD307 LCHHD307 LCHHD307 LCHHD307 LCHHD307	- 2430PB 2430WG 2430I 2430C	49 lbs. 49 lbs. 49 lbs. 49 lbs. 49 lbs.	- 37 lbs. 5 lbs. 7 lbs. 4 lbs.

HEAVY DUTY OSCILLATING AIR CIRCULATOR

ONE OF AMERICA'S MOST POPULAR OSCILLATING MECHANISMS [†]

Thousands in use as a general circulation fan. This fan is ideal for providing general cooling in occupied open areas, such as staging areas, courtrooms, class-rooms, and auditoriums.



Fan Performance

BLADE		MAX	CFM		
SIZE	FAN HEAD	AMPS	HIGH	MED	LOW
24"	LCHHD24O	3.1	6000	5100	4500
30"	LCHHD30O	3.3	7600	5900	5000

MOTOR	1/4 HP, 3-speed, 120 volt, totally enclosed, thermally protected, PSC motor with permanently lubricated ball bearings.
SWITCH	Heavy duty pull chain
CORD	3 conductor SJT type
BLADE	Coated steel
GUARD	vinyl coated
	15° up or down - Pedestal Mount
FAN HEAD TILT	15° up or down - Wall Mount
COLUMN ADJUSTMENT	48-7/8 to 74-5/8 inches
PEDESTAL BASE	26" diameter steel dome
COLUMN/BASE CONNECTION	5 carriage bolts

Meets OSHA standards / UL Listed / 2 year limited warranty.

MEP recommends the use of safety cable model 2430SC with this fan when mounted on a wall, I-beam, ceiling mount.



Features a durable American-Made safety clutch style oscillating mech-

anism. The fan may be set to operate at 45° or 90° or in a fixed position. The air circulator is available as a 24" or 30" Pedestal or Wall mounted fan. NOTE: Oscillating fan not to be used in upside down positions

Ordering Summary:

BLADE ORDER N		ORDER NUMBER		SHIPPING WT.	
SIZE	FAN TYPE	FAN HEAD	MOUNT	FAN HEAD	MOUNT
24"	Fan Head	LCHHD240	-	41 lbs.	-
	Pedestal Fan	LCHHD240	LAPC26B	41 lbs.	35 lbs.
	Wall Mount Fan	LCHHD240	LWBO	41 lbs.	5 lbs.
30"	Fan Head	LCHHD300	-	48 lbs.	-
	Pedestal Fan	LCHHD300	LAPC26B	48 lbs.	35 lbs.
	Wall Mount Fan	LCHHD300	LWBO	48 lbs.	5 lbs.


^{**}Air Circulator heads are factory assembled (motor, blade, and guard) and ship in one carton. Fan mounts ship in separate carton.

Optional Accessories:

Wheel Kit	PBWK
Safety Cable	2430SC

[†] Based on sales over the past 25 years. NOTE: LCHHD30O does not meet UPS shipping criteria.

INDUSTRIAL OSCILLATING AIR CIRCULATOR



- Oscillates in 90° arc or can be locked in fixed position Available in two styles:
 - · Assembled head (motor-blade-guard) in one UPS-able carton optional mount in separate UPS-able carton.
 - Unassembled uni-pack all components (motor, blade, guards and mount) in one UPS-able carton.
 - Not to be used with:
 - I-Beam Mount

 - Ceiling Mount Suspension Mount

MOTOR	2-speed 1/4 HP 1Ø 115 volt ball bearing totally enclosed permanently lubricated permanent split capacitor	
SWITCH	pull chain	
CORD	3 conductor SJT type	
BLADE	30" unit - 3 Blade - Coated Steel 24" unit - 3 Blade - Coated Steel	
GUARDS	double locking chrome plated	
	15° up or down - Pedestal Mount	
FAN HEAD TILT	15° up or down - Wall Mount	
COLUMN ADJUSTMENT	48-7/8 to 74-5/8 inches	
PEDESTAL BASE	27" diameter steel dome	
COLUMN/BASE CONNECTION	5 carriage bolts	

Meets OSHA standards / UL Listed / 1 year limited warranty

MEP recommends the use of safety cable model 2430SC with this fan when mounted on a wall mount bracket.

Fan Performance

BLADE		MAX	CF	-M
SIZE	FAN HEAD	AMPS	HIGH	LOW
24"	24ACHO	2.2	7000	5900
30"	30ACHO	2.5	8200	6200

Ordering Summary:


BLADE	FAN	ORDER NUMBER		SHIPPING WEIGH	WEIGHT
SIZE	TYPE	FAN HEAD	MOUNT	HEAD	MOUNT
	Head	24ACHO	_	40 lbs.	_
24"	Pedestal	24ACHO	2430PB	40 lbs.	35 lbs.
	Wall Mount	24ACHO	2430WG	40 lbs.	4 lbs.
	Head	30ACHO	_	47 lbs.	_
30"	Pedestal	30ACHO	2430PB	47 lbs.	35 lbs.
	Wall Mount	30ACHO	2430WG	47 lbs.	4 lbs.

Optional Accessories:

Optional Wheel Kit	PBWK
Optional Safety Cable	2430SC

Unassembled Uni-pack Ordering Summary:

BLADE	FAN TYPE	UNI-PACK	SHIPPING
SIZE		MODEL #	WEIGHT
24"	Pedestal	24ACPOU	75 lbs.
	Wall Mount	24ACWOU	49 lbs.
30"	Pedestal	30ACPOU	82 lbs.
	Wall Mount	30ACWOU	52 lbs.



CATALOG	UPC		SHIP	
NUMBER	6-85360	DESCRIPTION	WT	
STANDARD (exc	STANDARD (excludes Washdown & Industrial Oscillating head assemblies)			
2430PB	09898 2	Adjustable Pedestal	35	
2430WG	09902 6	Wall Mount	5	
24301	09896 8	I-Beam Mount	8	
2430C	09899 9	Ceiling Mount	7	
2430S	09899 9	Suspension Mount	3	
2430SC	09900 2	Secondary Support Cable	2	
PBWK	01347 0	Optional Wheel Kit	3	
INDUSTRIAL OS	CILLATING			
LAPC26B	-	Pedestal	35	
LWBO	-	Wall Mount		
WASHDOWN				
LFPCBWD	-	Adjustable Pedestal	35	
LWBWD	=	Wall Mount	5	
LIBWD	=	I-Beam Mount	8	
LCMWD	-	Ceiling Mount	7	

CIRCULATOR REPLACEMENT PARTS

MODEL NO. LCHXN2 PART NUMBER LPM2050U LPM3025-0 LCCLIN2422BL LCCLIN2417BL LIN24GF LIN24GR	24 & LCHHD24O DESCRIPTION Motor (LCHXN24) Motor (LCHHD24O) Fan Blade (LCHXN24) Fan Blade (LCHHD24O) Guard Front Guard Rear	MODEL NO. LCHXN: PART NUMBER LPM2050U LPM3025O LCCLIN3016BL 1210-2015-000 LIN30GF LIN30GR	30 & LCHHD30O DESCRIPTION Motor (LCHXN30) Motor (LCHHD30) Fan Blade (LCHXN30) Fan Blade (LCHXN30) Guard Front Guard Rear
MODEL NO. 24ACH (PART NUMBER 1010MPI 1010MPO B24I 24GB	DESCRIPTION Motor (24ACH) Motor (24ACHO) Fan Blade Fan Blade & Guards (2)	MODEL NO. 30ACH PART NUMBER 1010MPI 1010MPO 30GB 30GBO B30I	& 30ACHO DESCRIPTION Motor (30ACH) Motor (30ACHO) Fan Blade & Guards (2) - 30ACH Fan Blade & Guards (2) - 30ACHO Fan Blade
MODEL NO. MACH 3 PART NUMBER 517-076 B30I 30GB	DESCRIPTION Motor Fan Blade Fan Blade & Guards (2)	MODEL NO. AF30H PART NUMBER 1010MPY 2149 AF30GB	DESCRIPTION Motor Fan Blade Fan Blade & Guards (2)

COMMERCIAL AIR CIRCULATORS



LDC20

- All metal construction
- Pull chain switch; 3 speed control
- Double Locking Guard
- 6' grounded cord
- Up/Down 15° fan head
- Maximum Height 60" to top of Guard
- Meets OSHA Standards
- Adjustable column
- 1 year warranty



Ordering Summary:

MODEL			CF	М		SHIPPING
NUMBER	DESCRIPTION	AMPS	HIGH	LOW	MOTOR	WEIGHT
LDC20	20" Pedestal Fan	2.1	5950	3500	1/6 H/P Drip Proof	32 lbs.

INDUSTRIAL FLOOR CIRCULATORS



IR18 Rollaire





SIZES	12", 18", 20" & 24"
MOTOR	3-speed, 1 HP, 115 volt sleeve bearing open drip proof permanently lubricated.
SWITCH	Rotary
CORD	10' long 3-conductor SJT Type
BLADE	Painted-Steel
GUARD	Double locking, chrome plated
FAN HEAD TILT	360°

Meets OSHA standards / UL Listed / 1 year limited warranty

112 & 118

Ordering Summary:

BLADE	MODEL		CFM			AMPS	SHIPPING						
SIZE	NUMBER	HIGH	MED	LOW	HP	(HIGH)	WEIGHT						
12"	l12	2650	2100	1550	1/15	1.2	8 lbs.						
	l18					2.6	16 lbs.						
18"	IR18	5500	4600	3400	1/8		24 lbs.						
	*I18TE						16 lbs.						
20"	120	5950	4650	3500	1/8	2.6	20 lbs.						
24"	124	6500	4800	3500	1/8	2.0	31 lbs.						

^{*}I-18TE has a 115V 1Ø totally enclosed motor for dirty environments. 10' Long 3 conductor SJT Type cord. 360° fan head tilt meets OSHA/UL/cUL. 1 year limited warranty.

UTILITY CIRCULATORS

Bolt to







Work Benches . . .
Steel Shelving . .
Machines Ceilings . . .
I-Beams . . .
Walls . . .
Or Any Surface . . .

- Mounts with one bolt or lag screw
- Fan head rotates 360° in both the horizontal and vertical direction to deliver air flow to any spot in room.
- Optional wall mounting bracket.



SIZES	12" & 14"	18" & 20"			
	1/15 HP S-Pole	1/8 HP PSC			
MOTOR	3-speed 1Ø 115 volt				
MOTOR	sleeve bearing open drip proof permanently lubricated				
	permanent	y lubricated			
SWITCH	pull chain				
CORD SET	10' long 3 conductor SJT type				
BLADE	aluminum				
GUARDS	double locking	chrome plated			
		•			

Meets OSHA standards / UL Listed / 1 year limited warranty

Ordering Summary:

or a or mag	······						
BLADE	MODEL		CFM			AMPS	SHIPPING
SIZE	NUMBER	TYPE	HIGH	MED	LOW	(HIGH)	WEIGHT
12"	B12P		2650	2100	1550	1.2	11 lbs.
14"	B14	Bolt on	3200	2900	1600	1.3	13 lbs.
18"	B18		5500	4600	3400	2.6	19 lbs.
18"	B18TE	circulator	5500	4600	3400	2.6	19 lbs.
20"	B20P		5950	4650	3500	2.6	20 lbs.

^{*}B-18TE has 115V 1Ø totally enclosed motor for dirty environments.

Optional Wall Mount Bracket:

•	
CDMW	1 lb.

MODULAR LOADING DOCK

Fan/Light System U.S. Patent # 4,973,016



Mounting Arm

- 24", 40", 60"
 1 1/2" Square, 14 gauge, square tubing
 3" x 5" x 1/4" Mounting plate attaches with 4 - 1/2" bolts
 • 12' Long, 3 conductor cord



18" Fan

Model number — LD-MF

- 18" High velocity circulator, with 3 speed, 1/8 HP, 115 volt, single phase permanently lubricated, drip proof, PSC motor moves 5500 CFM of air on high
- Modular fan plugs into electrical junction box on arm
- Chrome plated metal guards
- Aluminum bladesMeets OSHA requirements
- UL Listed
- · Insulated quick disconnects



Modular Light

Model number — LD-ML

- One Piece, 18 gauge, deep drawn steel light head, with special reinforced high temperature, glazed porcelain socket, with spring shock mounting cushions

 Modular light plugs into electrical junction
- box on arm
 On/off switch on light head
- Accepts 150 watt or 300 watt, R-40 and PAR 38 medium screw spot lamps (not included)



Mounting Arms:

_			
	MODEL	ARM LENGTH	SHIPPING WEIGHT
ſ	LD24A	24"	11 lbs.
ſ	LD40A	40"	18 lbs.
ſ	LD60A	60"	24 lbs.

Modular Fan:

MODEL	BLADE SIZE	HIGH	FAN AMPS	SHIPPING WEIGHT	
LDMF	18"	5500	2.0	20 lbs.	

Modular Light:

MODEL	TYPE	SHIPPING WEIGHT
LDML	Incandescent	4 lbs.

COMMERCIAL BELT DRIVE DRUM BLOWERS



- Permanently lubricated ODP Motor
- Durable 24 gauge steel housing
- Chrome plated steel guards
- 8" semi-pneumatic wheels
- 23" wheel base
- Double handle design for easy
- transporting
 10' Grounded three conductor cord

The MVB series Belt Drive fans share many of the same high quality design features as the IHD series, but are intended for medium duty commercial use. The belt drive design provides a high volume airflow drum fan without excessive noise. The durable 24 gauge steel housing, chrome plated steel guards, and rubber wheels keep the fan light and portable.

Ordering Summary:



BLADE MODEL SIZE NUMBER		HP	CFM	AMPS	SHIPPING WEIGHT
36"	MVB36B	1/2	12,900	8.0	71 lbs.
42"	MVB42B	1/2	15,800	8.0	100 lbs.

INDUSTRIAL BELT DRIVE PORTABLE BLOWER



- · High Quality ODP Motor
- · Rugged 20 gauge steel housing
- · Heavy duty chrome plated steel guards
- · Large 10" rubber wheels
- · Stable 24" wheel base
- · Balanced fan blade
- 10' Grounded three conductor cord

The IHD series drum fans were specifically designed for industrial applications where quality, performance, and durability are required. The high performance motor, belt drive system, and specialized fan blade design combine to system, and specialized fan blade design combine to maximize airflow and velocity while reducing fan noise. Quality features include a 20 gauge steel housing, heavy duty chrome wire guards, sturdy fan and motor supports, large rubber wheels with integrated bearings and a wide stable

Ordering Summary:



BLADE MODEL SIZE NUMBER		HP	CFM	AMPS	SHIPPING WEIGHT	
36"	IHD36B	1/2	14.800	8.0	111 lbs.	
42"	IHD42B	3/4	18,000	10.8	132 lbs.	
48"	IHD48B	1	23,000	15.0	153 lbs.	

DIRECT DRIVE PORTABLE BLOWER



- Two speed totally enclosed motor
- Durable 24 gauge steel housing
- Chrome plated steel guards 8" semi-pneumatic wheels23" wheel base
- Double handle design
- 10' Grounded three conductor cord

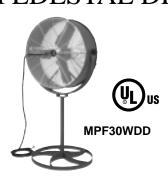
The MVB series Direct Drive fans are intended for light duty commercial use where an economical solution is needed. Applications where sound levels are less of a priority like garages and agricultural facilities are well suited for direct drive fans.

Ordering Summary:



	BLADE	MODEL	HP	CFM				AMPS	SHIPPING
١	SIZE	NUMBER		HI	LO		WEIGHT		
١	30"	MVB30D	1/3	7400	7400	2.75	55 lbs.		
l	36"	MVB36D	1/2	9200	7200	3.75	66 lbs.		

SPECIALTY BLOWERS PEDESTAL DRUM



- Rain tight motor
- Sturdy steel housing
- Corrosion resistant-hinge
- 10' grounded cord

· Green / Yellow finish

Ordering Summary:

BLADE SIZE		DESCRIPTION	HP	CF HIGH		AMPS	SHIP. WT.
30"	MPF30WDD	Washdown Motor GFCI Protection Vinyl Coated Grille		7400	5800	2.75	70 lbs.

WET LOCATION INDUSTRIAL DRUM FAN

- Rain tight motor
- Sturdy steel housing
- Corrosion resistant-hinge 10' grounded cord
- Green / Yellow finish





BLADE	MODEL		HP	CFM		AMPS	SHIP.
SIZE	NUMBER	DESCRIPTION		HIGH	LOW		WT.
30"	MGHD30DDC	Washdown Motor	1/3	7400	5800	2.75	48 lbs.
		Corrosion Resistant					
		Housing & Grille					
		Drum on Wheels					
36"	MGHD36DDC	Washdown Motor	1/2	9200	7100	3.75	60 lbs.
		Corrosion Resistant					
		Housing & Grille					
		Drum on Wheels					

WET LOCATION INDUSTRIAL DRUM FAN



- Washdown motor
- Sturdy steel housing

- 10' grounded cord
- · Green / Yellow finish

Ordering Summary:

BLADE	MODEL		HP	CFM		AMPS	SHIP.
SIZE	NUMBER	DESCRIPTION		HIGH	LOW		WT.
20"		Washdown Motor Corrosion Resistant Housing & Grille - Drum Leg Support	1/6	6100	4500	1.8	32 lbs.



MGHD20LDD